Neutrino Geophysics at Baksan I: Possible Detection of Georeactor Antineutrinos

G. Domogatski¹, V. Kopeikin², L. Mikaelyan², V. Sinev²

¹Institute for Nuclear Research RAS, Moscow, ²Russian Research Center "Kurchatov Institute"

January 28, 2004

Abstract

J.M. Herndon in 90-s proposed a natural nuclear fission georeactor at the center of the Earth with a power output of 3-10 TW as an energy source to sustain the Earth magnetic field. R.S. Raghavan in 2002 y. pointed out that under certain condition antineutrinos generated in georeactor can be detected using massive scintillation detectors. We consider the underground Baksan Neutrino Observatory (4800 m.w.e.) as a possible site for developments in Geoneutrino physics. Here the intrinsic background level of less than one event/year in a liquid scintillation ~ 1000 target ton detector can be achieved and the main source of background is the antineutrino flux from power reactors. We find that this flux is ~ 10 times lower than at KamLAND detector site and two times lower than at Gran Sasso laboratory and thus at Baksan the georeactor hypothesis can be conclusively tested. We also discuss possible search for composition of georector burning nuclear fuel by analysis of the antineutrino energy spectrum.

Introduction

In this paper we consider possibilities to detect at BNO (Baksan Neutrino Observatory of Institute for Nuclear Research RAS) antineutrinos from georeactor using liquid scintillation spectrometer of ~ 1000 ton target mass. The

same spectrometer can detect $\bar{\nu_e}$ coming from terrestrial ²³⁸U and ²³²Th decays; the latter problem will be considered in the next publication. We mention also that here search for astrophysical antineutrino flux can be done.

The Earth magnetic field varies in intensity and irregularly reverses polarity with an average interval between reversals of about 200 000 years. This requires some variable or intermittent energy source. This source is understood as georeactor, i.e. as naturally varying self-sustaining nuclear chain reaction burning at the center of the Earth. The georeactor started ~ 4.5 billon years ago when ²³⁵U/²³⁸U enrichment was about 30%. In the georector ²³⁹Pu is formed by neutron capture in ²³⁸U followed by two short-lived betadecays: $^{238}\mathrm{U}(n,\gamma) \to ^{239}\mathrm{U}(\beta^-) \to ^{239}\mathrm{Np}(\beta^-) \to ^{239}\mathrm{Pu}$. The neutron flux in the reactor is extremely low and, in contrast with man-made high flux Power reactors, 239 Pu does not contribute to the fission power and decays in 235 U: 239 Pu($\alpha, T_{1/2} = 2.4 \times 10^4 \text{ y}) \rightarrow ^{235}$ U. Thus the georeactor operates in a breeder regime and reproduces 235 U through 238 U \rightarrow 239 Pu \rightarrow 235 U cycle. An average thermal power output of the Uranium based reactor is assumed to amount of 3-6 TW. Had Thorium been included the power could be higher. Variations of georeactor power originate from self-poisoning due to accumulation of fission products and subsequent removal of these products by diffusion or some other mechanism. This is a short and very schematic summary of georeactor concept proposed in a number of publications by J.M. Herndon. [1].

Nuclear fission chain reaction can occur in nature. In 1956 P. Kuroda showed that thick seams of uranium ore might, 2 billion years ago, have been able to support chain reactions and function as a natural nuclear reactors [2]. 16 years later remains of a natural nuclear fission reactor were actually found in the mine at Oklo in the Republic of Gabon in Africa [3].

Herndon's idea about georeactor located at the center of the Earth, if validated, will open a new era in planetary physics. However it is not clear whether further geophysical, chemical etc studies can in foreseeable future give a decisive confirmation (or disproof) of this reactor. Particle physics can give another approach to the problem. In 2002 y R.S. Raghavan pointed out that under certain conditions a direct and conclusive test could be obtained by detection of antineutrinos from georeactor [4].

Below we consider:

- Georeactor: expected $\bar{\nu}_e$ rate and spectrum.
- Detector design and backgrounds.

In the last section we compare $\bar{\nu_e}$ energy spectra emitted in ²³⁵U, ²³⁸U and ²³³U fission and discuss possibilities to search for georeactor fuel composition using $\bar{\nu_e}$ spectroscopy.

1 Georeactor: expected $\bar{\nu_e}$ rate and spectrum

Georeactor antineutrinos are detected in liquid scintillation spectrometer via the inverse beta-decay reaction

$$\bar{\nu}_e + p \to n + e^+ \tag{1}$$

The visible positron energy E_e is related to the $\bar{\nu}_e$ energy as

$$E_e = E - 1.80 + E_{annihil} - r_n \approx E - 0.8,$$
 (2)

where 1.80 MeV is the threshold of the reaction and r_n is the neutron recoil energy. The signature of neutrino event is e^+ and 2.2 MeV neutron signals correlated in time and space.

Calculated antineutrino interaction rate $N_{\nu GR}$ for georeactor power W =3-10 TW and $N_p = 10^{32}$ target protons $N_{\nu GR} = (33-110)$ / year is found for no-oscillation case and detection efficiency $\epsilon = 100\%$, the Earth radius $R_{Earth} = 6370$ km and typical PWR reactor parameters:

$$N_{\nu GR} \approx (33 - 110)/\text{year with } 10^{32} \text{protons}, \ 3 - 10 \text{ TW},$$
 (3)
 $\epsilon = 100\% \text{ and no oscillation}.$

which is exactly what has been found in [4]. Had $^{235}\mathrm{U}$ neutrino fission parameters been used, the rate would be $\sim 10\%$ higher.

Positron visible energy spectrum is shown in Fig. 1.

2 Detector design and backgrounds

The sensitivity of low energy antineutrino detection depends on detector size and level of background. In the past 10 years the sensitivity was increased, in two steps (CHOOZ, KamLAND), by a factor of $\sim 10^8$ and approached ~ 1 event per year per ~ 1000 ton LS target.

The main features of future BNO detector design and location can be:

- a) Three-concentric zone detector design (Fig. 2). The central ~ 14 m diameter zone one is 10^{32} H atom liquid scintillator target contained in a spherical transparent balloon. Zone two is a buffer of non-scintillation oil contained in a ~ 19 m diameter stainless steel vessel; on the inner surface of the vessel are mounted PMTs with $\sim 30\%$ photo-cathode coverage. A transparent acrylic barrier protects radon emanations from penetrating in the LS of zone one. The zone three is ~ 22 m-diameter water Cherenkov detector which protects the inner parts from neutrons and γ -rays coming from the surrounding rock and gives veto signals for cosmic muons.
- b) Deep underground position of the detector to reduce muon-induced backgrounds. BNO is located at the site with 4 800 mwe rock overburden, which is much deeper than KamLAND's 2700 mwe position.
- c) Highest purification of zone 1 (LS) and zone 2 (oil) (U, Th and K concentrations as low as 10^{-17} g/g).

Experience accumulated in KamLAND experiment [5] shows that with a) - c) conditions intrinsic detector background at BNO of less than 1/year in a LS target with 10³² H atoms can be achieved.

Most important condition for successful detection of georeactor antineutrinos is not too high antineutrino flux coming from Power reactors. Using data from [6] the $\bar{\nu}_e$ interaction no-oscillation rate $N_{\nu PWR}$ is (see Table):

$$N_{\nu PWR} = 70.5/\text{year with } 10^{32} \text{protons},$$
 (4)
 $\epsilon = 100\%$ and no oscillation,

This rate is ~ 10 times smaller than at Kamioka site and two times smaller than at Gran Sasso (For KamLAND and Gran Sasso data see ref. [4]). Using known PWR powers and their distances from BNO this rate can be calculated with $\sim 3\%$ systematic uncertainty.

Antineutrino interaction rates (3, 4) are obtained for no oscillation case and 100% detection efficiency. With realistic $\epsilon = 80\%$ and LMA oscillation parameters the detection rates are two times lower. Nevertheless in \sim 2 years of data taking a 3 TW georeactor can be conclusively confirmed.

3 On analysis of fuel composition in georeactor

Imagine that the georeactor hypothesis is confirmed. The next step could be efforts to obtain direct information on composition of the nuclear fuel, which no doubt, would be of primary geophysical importance.

The shape of reactor $\bar{\nu}_e$ energy spectrum depends on contributions of fissile isotopes to the total chain reaction rate. Thus measurement of the $\bar{\nu}_e$ spectrum provides information on nuclear fuel composition. This idea was first proposed years ago [7] and later was confirmed in experiments at reactors [8].

In water-cooled thermal neutron power reactors with (initial) 235 U/ 238 U enrichment $\sim 4\%$ fast neutron fission of 238 U contributes typically 7.5% to the total reactor fission rate. In the fast neutron georeactor the 238 U contribution can be expected to be much higher (no information on this subject is given in [1]). Calculated ratio of reaction (1) positron spectra induced by 238 U and 235 U fission antineutrinos (Fig. 3) considerably departs from unity. Thus, using shape analysis and with larger statistics, contribution of 238 U fission can be estimated.

We continue speculations on the georeactor nuclear fuel composition. Suppose that initially (\sim 4.5 billion years ago) large amount of ²³²Th was present in the georeactor core. Then ²³³U is formed through neutron capture and two beta decays: ²³²Th(n, γ) \rightarrow ²³³Th(β) \rightarrow ²³³Pa(β) \rightarrow ²³³U. ²³³U with its large fission cross section would largely contribute to the total georeactor fission rate.

We have calculated the 233 U fission $\bar{\nu_e}$ energy spectrum (V. Kopeikin et al., to be published) and found that it is much softer than 235 U fission $\bar{\nu_e}$ energy spectrum (Fig. 3). Thus, if contribution of 233 U fission is sufficiently large, this can be found in experiments considered here. We note also that if 233 U and 238 U equally contribute to georeactor fission power, the resulting positron spectrum can look very much like that of 235 U.

Conclusions

Hypothesis of 3 TW georeactor burning inside the Earth can be conclusively tested at Baksan with a few years of data taking using ~ 1000 target ton

liquid scintillation detector. With longer time/larger LS mass a search for dominant nuclear fuel components can be done.

Acknowledgments

We are grateful to Professors O.G. Ryazhskaya, J.M. Herndon and Yu. Kamyshkov for fruitful discussions. This study is supported by RFBR grant 03-02-16055 and Russian Federation President's grant 1246.2003.2.

References

- J.M. Herndon, Proc. Natl. Acad. Sci. USA 100 (2003) 3047;
 D.F. Hollenbach, J.M. Herndon, ibid. 98 (2001) 11085;
 Herndon J.M., J. Geomagn. Geoelectr. 45 (1993) 423.
- [2] P. K. Kuroda (1956) J. Chem. Phys. 25, 781.
- [3] M. Neuilly et al., (1972) C. R. Acad. Sci. Paris 275 D, 1847.
- [4] R.S. Raghavan, arXiv:hep-ex/0208038.
- [5] KamLAND Collaboration, Phys. Rev. Lett. 90 (2003) 021802.
- [6] http://www.insc.anl.gov/.
- [7] L. A. Mikaelyan, Proceedings of International Conference NEU-TRINO'77, Baksan, 1977 (Nauka, Moscow, 1978) Vol. 2, p. 383.
- [8] Yu.V. Klimov et al., Atomic Energy, v. 76, No. 2, p. 123, 1994;
 V. I. Kopeikin, L. A. Mikaelyan, V. V. Sinev, Yad. Fiz. 60, 230 (1997)
 [Phys. At. Nucl. 60, 172 (1997)].

Table 1: Antineutrino backgrounds at BAKSAN from Power reactors

Country	Number	Thermal	Distance	Energy	Rate*
or Plant	of cores	Power, GW	from BNO,	flux*,	per 10^{32} p
		,	km	J/cm ² /year	$year^{-1}$
Rostov	1	3	463	2.99	5.34
Kursk	4	12.8	1070	2.38	4.26
Smolemsk	3	9.6	1500	0.91	1.6
Balakovo	4	12	1035	2.37	4.27
Tver	2	6	1600	0.5	0.89
Novovoronezh	3	5.75	945	1.37	2.46
Rovno	3	5.75	1550	0.51	0.9
Khmelnitsky	1	3	1395	0.33	0.59
Chernobyl	1	3.2	1278	0.39	0.7
Zaporozhie	6	18	612	10.3	18.33
Yuzhno-	3	9	1035	1.79	3.2
ukrainskaya					
Great	35	38.5		0.71	1.28
Britain					
France	58	204.8		5.05	9.04
Germany	19	69.5		2.28	4.07
Baltic		69.7		2.68	4.79
countries					
Nearest		62.4		2.63	4.7
European					
countries					
Armenia	1	1.375	400	1.83	3.28
Bucher**	1	3	1760	0.21	0.37
Pakistan	1	0.375	3130	0.01	0.017
India	10	5.8	4320	0.08	0.14
Total				39.35	70.5

^{*} Average power is assumed 0.85 of its maximal value.

^{**} Bucher Power Plant is under construction now.

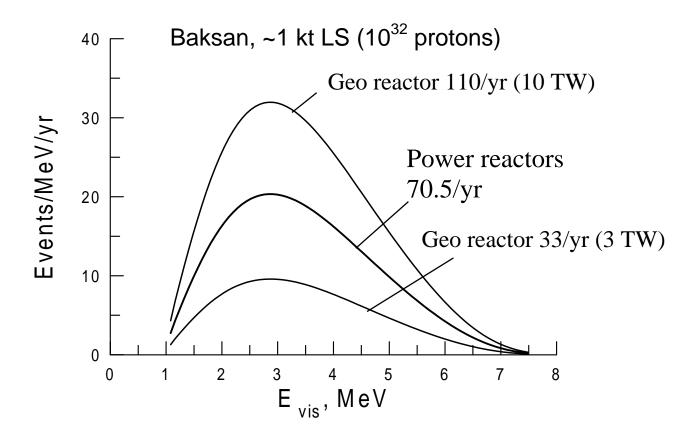


Fig. 1. Positron spectra for georeactor power W = 3 TW, 10 TW and Power Reactor background at BNO (no oscillation, 100% efficiency is assumed)

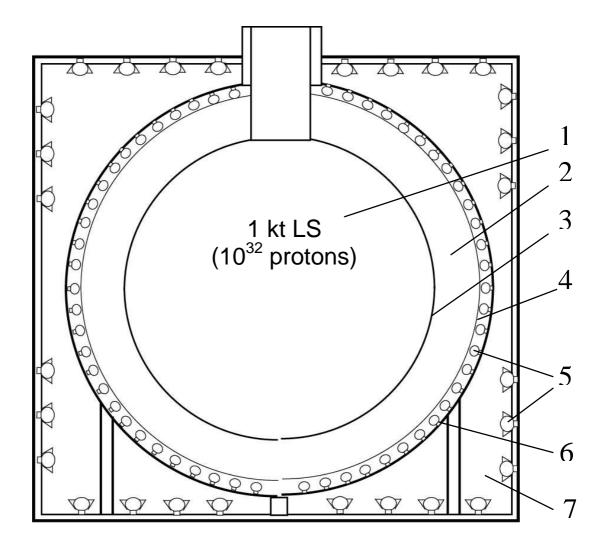


Fig. 2. Detector (schematic). *1* - 10³² p LS target, *2* - buffer zone (oil), *3* - baloon, *4* - Rn protector, *5* - PMTs, *6* - vessel, *7* - Outer water Cherenkov detector.

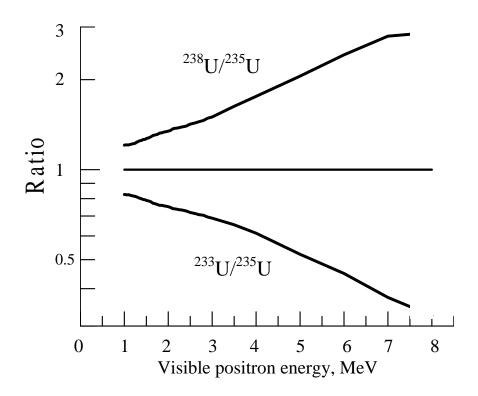


Fig 3. Ratios of $^{238}\text{U}/^{235}\text{U}$ and $^{233}\text{U}/^{235}\text{Pu}$ antineutrino induced positron spectra.